





SD103BWSA SCHOTTKY BARRIER DIODE



Features

- Low Turn-on Voltage
- Fast Switching
- PN Junction Guard Ring Transient and ESD Protection
- Designed for Surface Mount Application
- Plastic Material —UL Recognition Flammability Classification 94V-O
- Green Products in Compliance with the ROHS Directive
- Terminals finish: 100% Pure Tin
- This is a Pb Free Device
- All SMC parts are traceable to the wafer lot
- Additional testing can be offered upon request

Schematic & Pin Configuration



Mechanical Characteristics

- Case: SOD-323, Molded plastic
- Terminals: Plated Leads Solderable per MIL-STD-202,
 - Method 208
- Polarity: Cathode Band
- Weight: 0.04 grams(approx)

Maximum Ratings @TA=25°C unless otherwise specified

Characteristic	Symbol	Value	Units
Peak Reverse Voltage	V _{RRM}	30	V
Average Forward Current	lo	100	mA
Power Dissipation	P _D	250	mW
Power Dissipation(T _L = 25°C)	P _D	833	mW
Peak Forward Surge Current (tp=8.3ms)	IFSM	750	mA
Operating Junction Temperature Range	TJ	-65 to +150	°C
Storage Temperature Range	T _{STG}	-65 to +150	°C
Thermal Resistance	R _{ΘJA}	500	°C/W
Thermal Resistance	R _{ΘJL}	150	°C/W

Note: 1. Valid provided that terminals are kept at ambient temperature.





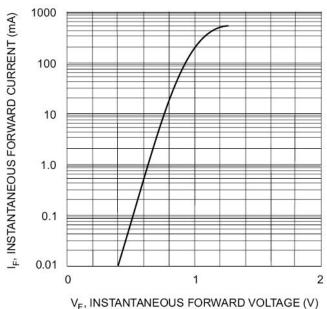


Electrical Characteristics @T_A=25°C unless otherwise specified

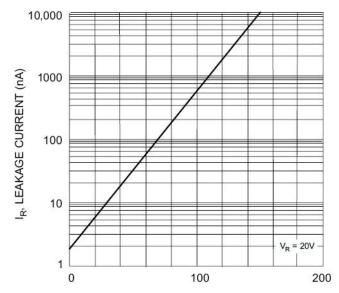
Characteristics	Symbol	Condition	Min	Тур.	Max.	Units
Forward Voltage Drop*	V _F	$@I_F = 50mA, T_A = 25^{\circ}C$	-	-	0.55	V
		$@I_F = 100 \text{mA}, T_A = 25 ^{\circ}\text{C}$	-	-	0.80	
Reverse Recovery Voltage*	V_{BR}	@I _F = 100uA	30	-	-	V
Reverse Current*	I _R	@V _R = 25V, T _J = 25 °C	-	-	10	uA
Typical Junction Capacitance	Cj	@V _R =10.0 V, Tc=25°C, f _{SIG} = 1MHz	-	7.0	-	pF

^{*} Pulse width < 300 µs, duty cycle < 2%

Ratings and Characteristics Curves



(r), INSTANTANEOUS FORWARD VOLTAGE (V)
Fig. 1 Forward Characteristics



 $\label{eq:tj} \textbf{T}_{j}, \, \text{JUNCTION TEMPERATURE (°C)} \\ \text{Fig. 2 Leakage Current vs Junction Temperature}$

[•] China - Germany - Korea - Singapore - United States •

[•] http://www.smc-diodes.com - sales@ smc-diodes.com •







Ordering Information

Device	Package	Shipping
SD103BWSA	SOD-323 (Pb-Free)	3000pcs / reel

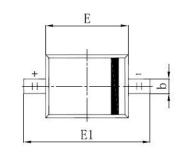
For information on tape and reel specifications, including part orientation and tape sizes, please refer to our tape and reel packaging specification.

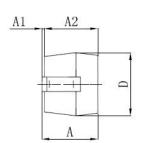
Marking Diagram

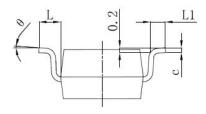


S1 = Marking Code

Mechanical Dimensions SOD-323

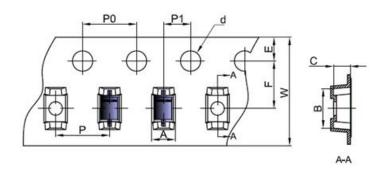






OVMDOL	Millimeters		Inches		
SYMBOL	MIN.	MAX.	MIN.	MAX.	
Α	-	1.000	-	0.039	
A1	0.000	0.100	0.000	0.004	
A2	0.800	0.900	0.031	0.035	
b	0.250	0.350	0.010	0.014	
С	0.080	0.150	0.003	0.006	
D	1.200	1.400	0.047	0.055	
Е	1.600	1.800	0.063	0.071	
E1	2.500	2.700	0.098	0.106	
L	0.475 REF.		0.019 REF.		
L1	0.250	0.400	0.010	0.016	
θ	0°	8°	0°	8°	

Carrier Tape Specification SOD-323



SYMB	Millimeters		
OL	Min.	Max.	
В	2.85	2.95	
С	1.20	1.30	
d	1.40	1.60	
E	1.65	1.85	
F	3.40	3.60	
Р	3.90	4.10	
P0	3.90	4.10	
P1	1.90	2.10	
W	7.90	8.30	

- China Germany Korea Singapore United States
 - http://www.smc-diodes.com sales@ smc-diodes.com •







DISCLAIMER:

- 1- The information given herein, including the specifications and dimensions, is subject to change without prior notice to improve product characteristics. Before ordering, purchasers are advised to contact the SMC Diode Solutions sales department for the latest version of the datasheet(s).
- 2- In cases where extremely high reliability is required (such as use in nuclear power control, aerospace and aviation, traffic equipment, medical equipment, and safety equipment), safety should be ensured by using semiconductor devices that feature assured safety or by means of users' fail-safe precautions or other arrangement.
- 3- In no event shall SMC Diode Solutions be liable for any damages that may result from an accident or any other cause during operation of the user's units according to the datasheet(s). SMC Diode Solution assumes no responsibility for any intellectual property claims or any other problems that may result from applications of information, products or circuits described in the datasheets.
- 4- In no event shall SMC Diode Solutions be liable for any failure in a semiconductor device or any secondary damage resulting from use at a value exceeding the absolute maximum rating.
- 5- No license is granted by the datasheet(s) under any patents or other rights of any third party or SMC Diode Solutions.
- 6- The datasheet(s) may not be reproduced or duplicated, in any form, in whole or part, without the expressed written permission of SMC Diode Solutions.
- 7- The products (technologies) described in the datasheet(s) are not to be provided to any party whose purpose in their application will hinder maintenance of international peace and safety nor are they to be applied to that purpose by their direct purchasers or any third party. When exporting these products (technologies), the necessary procedures are to be taken in accordance with related laws and regulations..